HDL Smart-BUS Installation Manual for SB-DN-512DMX

SB-DN-512DMX is a high performance DMX show controller developed by HDL. Other device such as Wall panel can control DMX controller by HDL-BUS

Features

Description

- . 2-way data exchange for HLD-BUS and Ethernet. Total 512 channels, Property of Saltation and Gradual are available for each channel.
- . Maximum 16 area, 1024 scenes for each area, maximum running time of the scene is 0.1s to 60 minutes。
- Maximum 99 show sequence, up to 255 steps for each sequence, Maximum running time of each step is 0.1 second to 60 minutes, each sequence has model of Forward, Backward, Random and Bounce.
- . Soft DMX patching dimmer range from 001 to 512
- Built-in Ethernet port.Data Exchange Function:
- . Intelligent data exchange, reducing the data flow
- . Remote programming and management function
- . Soft reset function, no need turn off the power
- . Password is available for illegal modification
- . DMX512 signal output (1990 version)
- HDL-NET DMX signal output

Interface: HDL-BUS

Performance Parameters

. Power Supply: DC12-30V

Environmental Conditions

Protection Rating: IP2.0

Working Temperature: 0°C~45°C

Working Relative Humidity: 20%~90%

Storage Relative Humidity: 10%~93%

Storage Temperature: -40°C~+55°C

. Bus Power Consumption: 200mA/DC24V

www.hdlchina.com

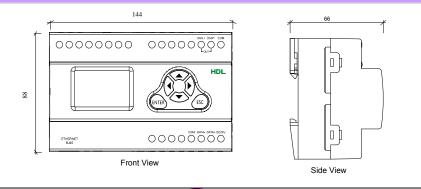
- . DMX Channel: 512ch
- . Soft Patching Dimmer Range: 001 ~ 512
- . Ethernet Port: 10Mbps/RJ45
- . User Interface: 128×64 lattice LCD , 6 buttons
- . Installation Type: Standard 35 mm Din-Rail
- Dimension: 144mm×88mm×66mm

Installation Requirement

Installation Type: Standard 35 mm Din-Rail in DB Power Cable: 0.75mm² Copper Wire

Ethernet Cable: Cat5e BUS Cable: Cat5e

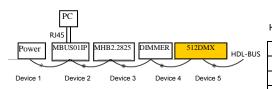
Installation Dimension



001

HDL Smart-BUS Installation Manual for SB-DN-512DMX

System Connection Diagram

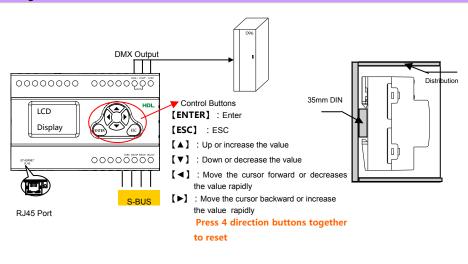


COM
DATA-
DATA+
DC24V

www.hdlchina.com

Commended Connection: Hand in Hand

Wiring for Installation



Packing List

SB-DN-512DMX	1PC
Installation Manual	1 PC

Safety Use and Maintenance

Read All Instructions in detail before use

- Make sure good Ventilation Environment
- Pay Attention to Water-proof, shake-proof and dust-proof when using
- Non-Rain, Non-Contact with other liquids or corrosive gases
- Should be dried in time if invaded by water or liquid
- Contact Professional maintenance staff or HDL company when Product has problem

002

/