

## S 36 X Truck-mounted concrete pump



Vertical reach	35.20 m		
Concrete output	max.	161 m³/h	
Pressure on concrete	max.	85 bar	



MADE IN GERMANY by SCHWING-Stetter

## The SCHWING S 36 X Efficient and reliable

Outstanding reliability and high performance have been the hallmarks of the SCHWING S 36 X truck-mounted concrete pump for decades, making it a proven companion on construction sites all over the world. SCHWING manufactures the robust steel structure using steel from the leading manufacturers in Western Europe. The S 36 X offers lasting reliability and excellent retention of value, last but not least because SCHWING steered well clear of experiments with the pump's design. The open hydraulics system with the generously dimensioned SCHWING hydraulics components delivers impressive fuel efficiency and high pumping performance. The hard-wearing and easy to maintain ROCK-valve also helps with keeping costs low and income high. The SCHWING S 36 X: Efficient and reliable concrete pumping.



# The S 36 X from SCHWING Advantages and benefits at a glance



#### Outriggers

The unique combination of front X and rear H outriggers results in a uniquely small footprint. The support legs are optimally equipped for the daily life on the building site - thanks to the protected piston rods and internally laid hydraulic lines.



Pump kit The ROCK and the differential cylinders are switched fully hydraulic via the SCHWING control block. This ensures outstanding reliability even in difficult operating conditions and makes servicing the system a breeze.



#### Boom

The turret can be rotated 365° in either direction and the tip section can rotate 238° meaning that even the most demanding placement situations can be mastered effortlessly. And the robust construction ensures a long service life.



Wheelbase: 4.200 mm



#### Hinged sidewall

The 3.20 metre long hinged sidewall comes as standard and features integrated hose / tube mounts. It provides safe and easy storage for hoses, tubes and other accessories on the go. A hinged sidewall with an extended length of 5.00 metres is available as optional equipment.



#### Supply control

The water box can be filled and emptied, and the water pump, agitator, spray hose, high pressure cleaner and compressor, all controlled via the standardised supply control. This is the standard for all SCHWING truck-mounted concrete pumps for greater clarity and ease of operation.



#### Concrete valve

Thanks to its intelligent design, the ROCK valve suffers significantly less wear and tear than other concrete valves. It is also quick to clean and is demonstrably easier to maintain. The advantages for the S 36 X: shorter servicing times, higher machine uptime and lower maintenance costs.







#### **Remote control SC 30**

The light weight, easy to use and comfortable SC 30 helps minimise fatigue, allowing the operator to focus on the job for extended periods. The powerful batteries guarantee an operating time of at least 8 hours.



#### Open hydraulic system

The S 36 X open hydraulic system converts the engine power efficiently into pump power with little loss. Thus, the usual practice output rates can be realized with a fuel-saving engine speed of just over 1000 rpm.



#### VECTOR control


The machine operator can inspect machine data, operating conditions and settings on S 36 X, changing various parameters, all through the intuitive VECTOR control. The integrated diagnostic system ensures safe operation and also reminds the operator when maintenance is necessary.

## **S 36 X** Truck-mounted concrete pump **Advantages and benefits in detail**

### The ROCK


#### Faster clean with less water.

Due to its straight design, in comparison to other concrete valves, the ROCK valve is easier and quicker to clean. It also provides a direct view into the delivery cylinder and of the pumping pistons. The pump kit can therefore be cleaned easily and conveniently within just two strokes. This saves water and reduces the time needed for cleaning.



#### Intelligent wear protection.

The wear in the concrete valve is particularly high as the concrete is fed into the outlet at high pressure. In order to minimize this wear, at the most heavily loaded point of the ROCK concrete does not rub on steel, but rather on concrete. This is because the intelligent design of the ROCK leads to the formation of a concrete triangle after each shift. Protected by this concrete layer, the ROCK has a signifi cantly longer service life than other concrete valves. For noticeably more profi t per m<sup>3</sup>.



#### Easy maintenance.

The ROCK valve not only has a significantly longer service life than other concrete valves, it is also easier to maintain. After removing the housing cover, the wear parts are easily accessible and can be replaced quickly and safely. Time-consuming adjustment work is not required after replacement. And the number of wearing parts at 15 with the ROCK valve is just half as high as with other concrete valves. The maintenance of the ROCK valve: simple, fast and safe.





## **Space-saving outriggers**

#### Less set-up space, more flexibility.

Because of the unique combination of front X- and rear H-outriggers, the S 36 X needs the smallest set-up space in its class. The advanced design without the otherwise customary expansive folding outriggers at the rear allows the S 36 X to be deployed to sites where other concrete pumps simply will not fit. In addition, the rear H-outriggers offer lots of storage space on both sides for accessories and hoses. The standard 3.20-metre-long sidewall on the left-hand side can be hinged and features integrated hose/tube mounts. A hinged sidewall with an extended length of 5.00 metres is available as an option.



S 36 X with combined X and H outriggers

## Short wheelbase

#### Outstanding manoeuvrability - on street and on site.

At only 4.20 metres, the shortest wheelbase in its class makes the S 36 X an exceptionally manoeuvrable truck-mounted concrete pump. Operator's advantage: The S 36 X makes manoeuvring roundabouts, narrow roads or within construction sites easier and safer.



### **S 36 X** Truck-mounted concrete pump

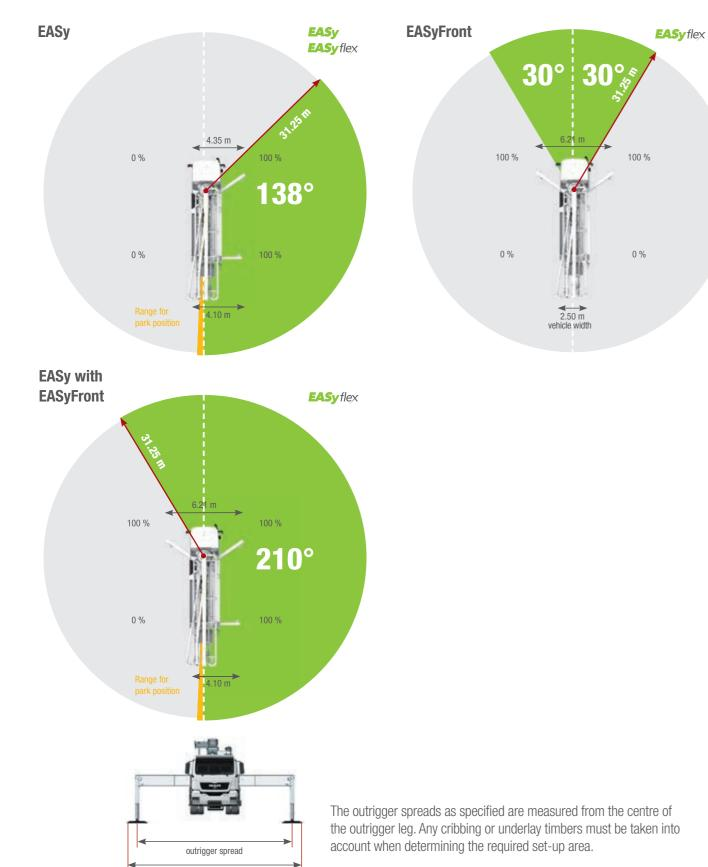


Concrete pump with combined X and folding outriggers



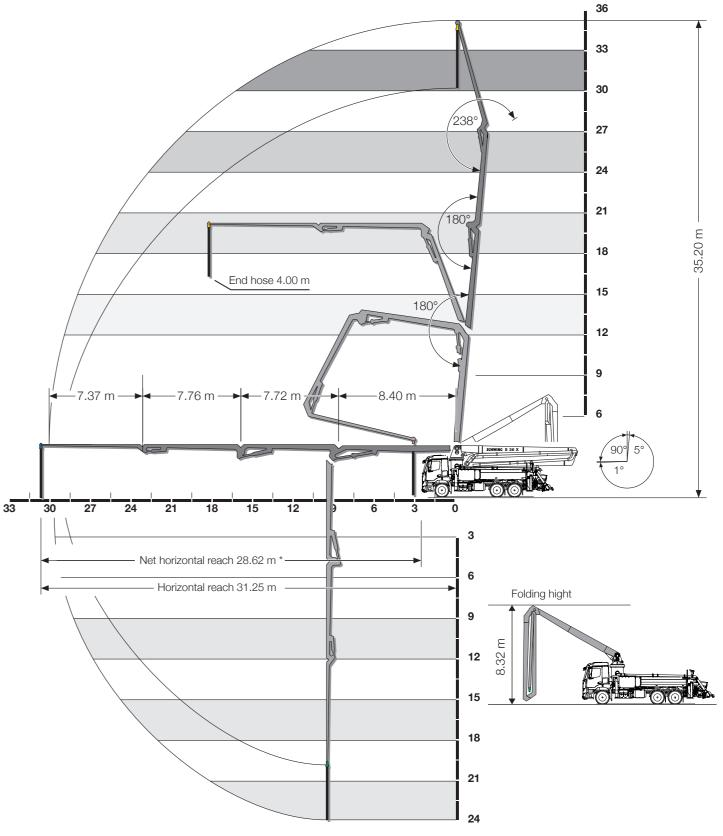
### **EASy and EASyflex**

The outrigger systems EASy and EASyflex extend the range of applications of the S 36 X. With EASy, the concrete pump can be safely supported on one side, if required. Thereby covering a working range of 138°. EASyflex provides further outrigger combinations and as such, more flexibility on the jobsite. In this way, pump applications can be achieved with the maximum working safety even in difficult, restricted spaces. More flexibility for more safety.



set-up area

## **Working range**



\* from front bumper

### **S 36 X** Truck-mounted concrete pump


## **Technical data**

Performance								
Pump kit		P2023-110/75	P2023-11	0/75	P2023-110/7	5 P202	25-120/80	P2025-120/80
Drive	l/min	380	535		636	535		636
Delivery cylinders	mm	230 x 2,000	230 x 2,0	00	230 x 2,000	250	x 2,000	250 x 2,000
Concrete output max.	m³/h	98	136		161	136		161
Pressure on concrete max.	bar	85	85		85	85		85
Stroke rate max.	1/min.	20	27		32	23		27
Concrete valve		M-ROCK (Option: B-ROCK)	M-ROCK (Option: B-		M-ROCK (Option: B-ROC	B-RC K)	CK	B-ROCK
Hydraulic system								
Design		open system						
Hydraulic tank		370						
Boom		36 R						
Delivery line		DN 125						
Length of end hose	m	4.00 (Option: 1.0	0 + 3.00)					
Vertical reach	m	35.20						
Reach depth	m	24.00						
Horizontal reach	m	31.25						
Net horizontal reach	m	28.62* (from fror	nt bumper)					
Number of boom sections		4						
Height of the inflexion points	m	4.00 / 12.40 / 20	0.10/27.9	0				
Slewing range		2 x 365°				750		1 <sup>2</sup>
Folding height	m	8.32				150 tr	– 7.12 m –	-1.00 <sup>4/2</sup>
Support					-5.70			
Outrigger width, front	m	6.21			0			
Outrigger width, rear	m	5.70	••••••		∃		2 x 365°	
Outrigger load, front	kN	190	••••••			150/22	—6.93 m—	
Outrigger load, rear	kN	150				190 190		Ť
Chassis examples**)		Mercedes-Benz A	rocs 2740	MAN TG	S 26.360			
Axles configuration		6x4		6x4				
Wheelbase		4,200		4,200				
Length		11,205		11,235				
Miscellaneous								
Water tank		420						



## **S 36 X** Truck-mounted concrete pump





SCHWING concrete pumps. Efficiency as standard.



SCHWING GmbH Heerstrasse 9-27 · 44653 Herne, Germany Fon +49 23 25 - 987-0 · Fax +49 23 25 - 72922 www.schwing-stetter.com · info@schwing.de Stetter GmbH Dr.-Karl-Lenz-Strasse 70 · 87700 Memmingen, Germany Fon +49 83 31 - 78-0 · Fax +49 83 31 - 78 275 www.schwing-stetter.com · info@stetter.de

Subject to technical and dimensional modifications. Illustrations are non-binding. The exact standard specification, the scope of delivery and the technical data are detailed in the offer.