SIEMENS

Product data sheet 3SE5112-0CH01



SIRIUS POSITION SWITCH METAL HOUSING 40MM TO EN50041 DEVICE CONNECTION 1X (M20X1,5) 1NO/ 1NC SNAP-ACTION CONTACTS ROTARY ACTUATOR RIGHT/LEFT ADJUSTABLE, METAL LEVER 27MM LONG AND PLASTIC ROLLER 19MM

Manufacturer article number

- of the basic unit included in the scope of supply
- of the actuator head for position switches included in the scope of supply
- of the operating lever included in the scope of supply

3SE5112-0CA00

3SE5000-0AH00

3SE5000-0AA01

General technical data:		
Product designation		standard position switch
Explosion protection category for dust		none
Insulation voltage		
• rated value	V	400
Degree of pollution		class 3
Thermal current	Α	6
Operating current		
• at AC-15		
• at 24 V / rated value	Α	6
at 125 V / rated value	Α	6
• at 230 V / rated value	Α	6
• at 400 V / rated value	Α	4
• at DC-13		
• at 24 V / rated value	Α	3
at 125 V / rated value	Α	0.55

• at 230 V / rated value	Α	0.27
• at 400 V / rated value	Α	0.1
Continuous current		
of the slow DIAZED fuse link	Α	6
of the quick DIAZED fuse link	Α	10
of the C characteristic circuit breaker	Α	1
Mechanical operating cycles as operating time		
• typical		15,000,000
Electrical operating cycles as operating time		
 with contactor 3RH11, 3RT1016, 3RT1017, 3RT1024, 3RT1025, 3RT1026 / typical 		10,000,000
• at AC-15 / at 230 V / typical		100,000
Electrical operating cycles in one hour		
 with contactor 3RH11, 3RT1016, 3RT1017, 3RT1024, 3RT1025, 3RT1026 		6,000
Repeat accuracy	mm	0.05
Design of the contact element		snap-action contacts
Number of NC contacts		
for auxiliary contacts		1
Design of the switching function		positive opening
Number of NO contacts		
for auxiliary contacts		1
Resistance against vibration		0.35 mm / 5g
Resistance against shock		30g / 11 ms
Ambient temperature		
during operating	°C	-25 +85
during storage	°C	-40 +90
Product specification		
• for dimensions		EN 50041
Width of the sensor	mm	40
Material		
• of the enclosure		metal
Material / of the enclosure / of the switch head		metal
Design of the operating mechanism		metal lever, 27 mm long, step 9 mm, plastic roller 19 mm
Actuating speed	mm/s / m/s	0.1 1.5
Minimum actuating force / in activation direction	N⋅m	0.25
Protection class IP		IP66/IP67
mounting position		any
Cable gland version		1x (M20 x 1.5)

Design of the electrical connection	screw-type terminals
Reference code	
 according to DIN 40719 extended according to IEC 204-2 	S
according to DIN EN 61346-2	В

Certificates/ approvals:

General Product Approval Declaration of Test Certificates other Conformity **Special Test** Confirmation Certificate









Further information:

Information- and Downloadcenter (Catalogs, Brochures,...)

http://www.siemens.com/industrial-controls/catalogs

Industry Mall (Online ordering system)

http://www.siemens.com/industrymall

Cax online generator

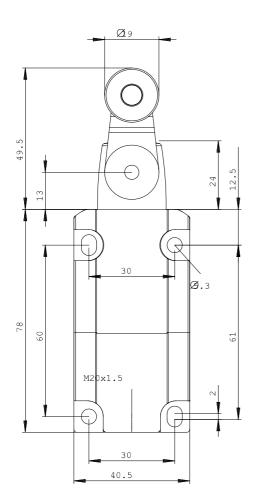
http://www.siemens.com/cax

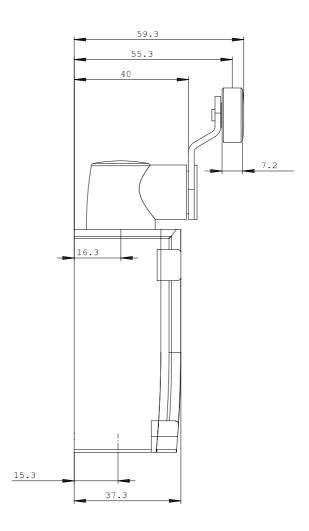
Service&Support (Manuals, Certificates, Characteristics, FAQs,...)

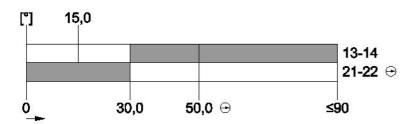
http://support.automation.siemens.com/WW/view/en/3SE5112-0CH01/all

Image database (product images, 2D dimension drawings, 3D models, device circuit diagrams, ...)

http://www.automation.siemens.com/bilddb/cax_en.aspx?mlfb=3SE5112-0CH01







last change: Jul 24, 2014