HAND PUMP

Hydraulic P Series

12 to 55 cu. in.

Single-Speed Single-Acting



BEST SUITED FOR APPLICATIONS WHERE THERE IS LITTLE OR NO FREE TRAVEL.

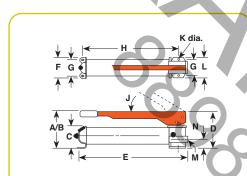
- All metal construction, won't burn through in welding environments.
- Formed metal handle provides less flex, and reduces operator fatigue.
- Convenient fill port on P23 and P55 allows pumps to be filled in a horizontal or vertical position.
- Fill cap seal acts as safety valve preventing over-pressurizing of reservoir.
- Relief valve inboard of check valve prevents loads from drifting down.
- Large valve knob gives added control for slowly metering loads down.


POWER TEAM

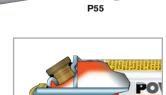


10,000 psi









Power Team hand pumps, with the angled fill port, have a built in "relief valve" protection system. This system is designed to protect over-pressurization of the reservoir from sudden back pressure. This system also works as a seal to prevent oil leaks.

		Volume & PressureReservoir									
For Use	Order	Volume per Stroke (cu. in.)		Maximum Pressure (psi)		Handle Effort	Oil Capacity	Usable Oil Capacity	Oil Port	Product Weight	
With	No.	Speed	LP	HP	LP	HP	(lbs.)	(cu.in.)	(cu. in.)	(in.)	(lbs.)
Single	P12	1	_	.069	_	10,000	75	12	9	3/8 NPTF	5.7
Acting	P23	1	_	.160	_	3,000	70	23.8	20.3	3/8 NPTF	12
Cylinders*	P55	1	-	.160	_	10,000	145	55	45	3/8 NPTF	15.8

LP = Low Pressure HP = High Pressure

^{*} Pump includes 2-Way Valve