Product data sheet

Power

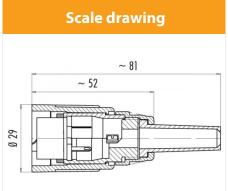


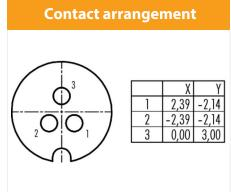
Product description Contacts: 3, female cable connector

Area Bayonet IP40 Power Series 690

Order number 09 0056 00 03







You can find the component part drawing on the next page.

Technical data

General values

Connector design
Connector locking system
Termination
Wire gauge (mm)
Wire gauge (AWG)
Cable outlet
Upper limit temperature
Lower limit temperature

Female cable connector Bayonet solder 2,50 mm² 14 5 – 8 mm 85 °C -40 °C

Electrical values

Rated voltage 250 V Rated impulse voltage 2500 V Pollution degree Overvoltage category Ш Insulating material group Ш Rated current (40 °C) 10 A Volume resistivity $\leq 5 \text{ m}\Omega$ EMC compliance Shielding is not possible IP40 Degree of protection > 50 Mating cycles Mechanical operation

Material

Contact material CuSn (Bronze)
Contact plating Ag (silver)
Contact body material PET (UL 94 V-0)

Product data sheet

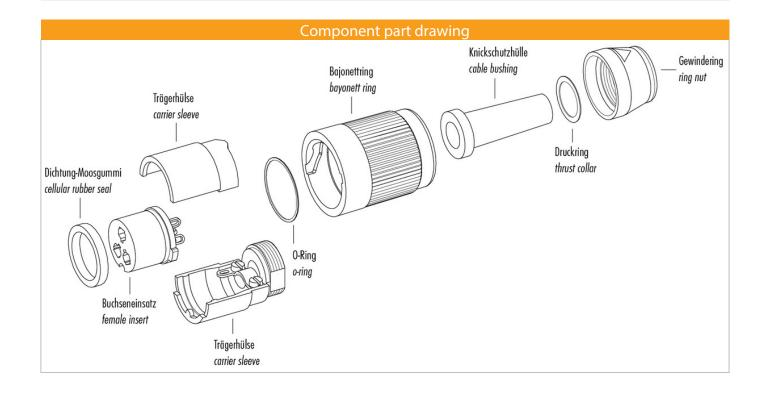
Power



Product description Contacts: 3, female cable connector

Area Bayonet IP40 Power Series 690

Order number 09 0056 00 03



Product data sheet





Product description Contacts: 3, female cable connector

Area Bayonet IP40 Power Series 690

Order number **09 0056 00 03**

Sicherheitshinweise

- 1. The connector must not be connected or separated under load. Non-observance and incorrect use can result in personal injury.
- 2. The connectors are designed for use in plant, control system and electrical equipment. The end user is responsible for checking whether the connectors are suitable for use in other applications.
- 4. Connectors used in electrical circuits containing hazardous life parts must only be assembled and used by or under the supervision of persons with the requisite electrotechnical training, taking the applicable regulations and standards into account.